

What can DALI do? Lighting quality and control meets intelligence and connectivity

Scott Wade & Paul Drosihn, DALI Alliance

arc webinar 4th November 2020





Agenda & Speakers

Part 1:

- Introduction: DALI, DALI-2 and the DALI Alliance
- Key technical features
- Benefits for lighting

Part 2:

- DALI in smart buildings
- Connectivity
- DALI Lighting Awards
- Q&A



Scott Wade, Technical & Certification Manager, DALI Alliance



Paul Drosihn, General Manager, DALI Alliance



Overview: What can DALI do?

Digital control of light quality with intelligent feedback

- Precise, repeatable light-output control and standardized dimming curve
- Occupancy and light-level sensing
 - DALI-2 sensors and other input devices provide information to the system
- Luminaire, energy & diagnostics data
 - Data for enhanced asset management & performance monitoring
- **Emergency lighting**, automated tests
- **Colour control** for human-centric-lighting, enhanced comfort and well-being
 - Tunable white colour control is now part of DALI-2
- DALI is already positioned to participate in the **Internet of Things**
- New specifications will create DALI connectivity via wireless networks and IP-based networks



Introduction: DALI, DALI-2 and DiiA



DALI and DALI-2: The basics



Digital Addressable Lighting Interface

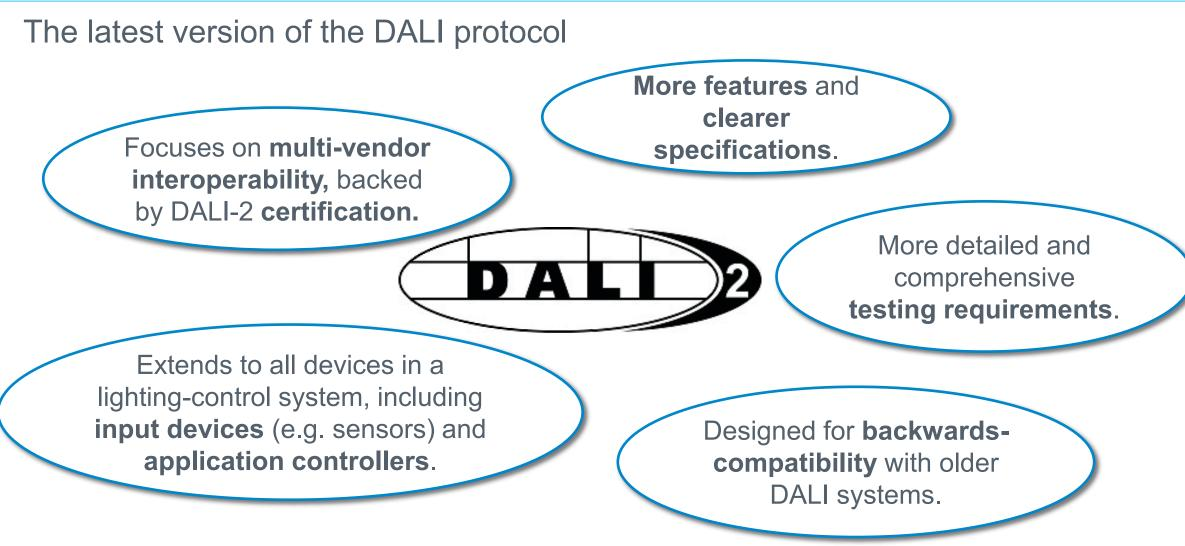
- DALI[®] is the industry-standard protocol (language) for bi-directional, digital communication between lighting-control devices.
 - Dedicated to lighting, with a rich feature set
- DALI is technically managed in the open, global standard IEC 62386.
- DALI-2[™] is the latest version of the DALI protocol.



- DALI-2 certification is driven by DiiA, the global DALI alliance.
 - Ensures interoperability through testing and certification with trademark use
- DALI, DALI-2 and D4i trademarks are controlled by DiiA.



Key features of DALI-2





The DALI Alliance

- The DALI Alliance (DiiA) is an open, global consortium of lighting companies that aims to grow the market for lighting-control solutions based on DALI.
- Also known as



- Almost 250 members worldwide.
 - Industry leaders in lighting and control
- Membership allows certification or registration of products:
 - Over 1,400 DALI-2 certified products
 - Over 1,350 DALI version-1 registered products
- Membership allows DALI, DALI-2 and D4i trademark use.





DALI-2 certification

- DiiA drives the DALI-2 certification program
 - Ongoing work to add new features and new products types
- DALI-2 certification involves rigorous and detailed testing
 - Approx. 3 days to test a DALI-2 LED driver
- Followed by **verification** of test results
- → High confidence of interoperability between products
- Allows trademark use
- Products are traceable in the DiiA database
 - See <u>www.dali2.org/products</u>





Based on open, global standards



Rigorous testing and verification



Cross-vendor compatibility



D4i

D4i is an extension to DALI-2:

- Control gear require a minimum set of functionality for D4i
- Control devices require functionality to aid "plug & play"
- → Especially for intra-luminaire use: DALI is inside the luminaire



Example D4i application: Streetlights

- In collaboration with Zhaga, luminaires meeting the requirements can be Zhaga-D4i certified
- Easy to add or upgrade sensors and/or communication nodes to luminaires
- → Future-proof luminaires that can keep pace with rapid developments in digital networking and sensing technology.





Key technical features



DALI protocol: Key features

DALI enables:

- Control, configuration & querying of DALI devices over a 2-wire bus
 - DALI power and data on same pair of wires
- Individual, group & broadcast addressing to any DALI device
- Recall of pre-programmed scenes
- Flexible reconfiguration using software
- Each DALI subnet has a maximum of 64+64 addresses
 - 64 control gear (e.g. LED drivers) AND 64 control devices (e.g. sensors)
- Robust digital communication
- Two-way data exchange and feedback







DALI protocol: Commands and scenes

• Commands allow control, configuration and querying of DALI devices.

Command type	Examples	
Control	 start a fade to a defined light output level recall scenes turn the lights off 	
Configuration	change the fade timechange the light level stored in a scene	
Query	ask what the current light output level isask whether there is a lamp failure	

- Commands can be **addressed** to **individual** devices, to a **group** of devices, or **broadcast** to all devices. This makes communication very efficient.
- **Scenes** allow fast and efficient recall of light levels across the system.
 - Each item of control gear has 16 scenes. A single GO TO SCENE command instructs all the lights, or any combination of the lights, to go to individually pre-defined levels and/or colours.



DALI systems: Wiring and bus power

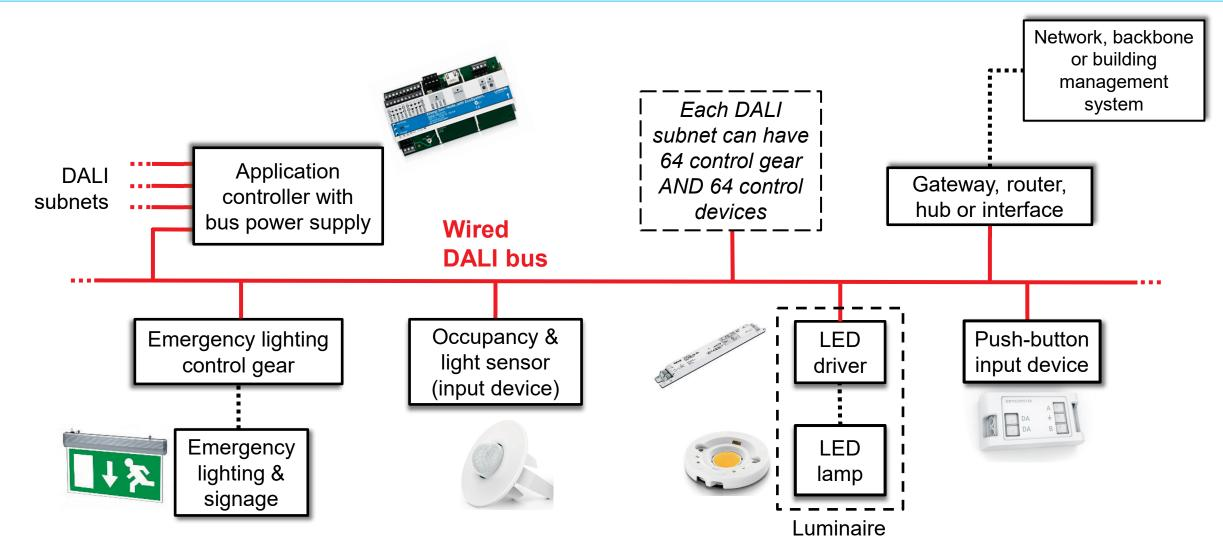
- DALI uses a **2-wire bus** for communication (commands/data)
 - **Power and data** on the same pair of wires
- DALI bus must be powered to allow communication
 - 250 mA max. bus power supply
 - Same pair of wires also supplies **bus-powered devices** e.g. sensors, push-buttons
- Standard 2-core cable (1.5 mm²) can be used
- Maximum 300 m cabling recommended (between furthest-apart devices)
- Polarity-free & free wiring topology is allowed
 - Bus wiring can use daisy-chain or star connections, or combinations of these
 - A closed loop should not be used







Wired DALI lighting-control system example





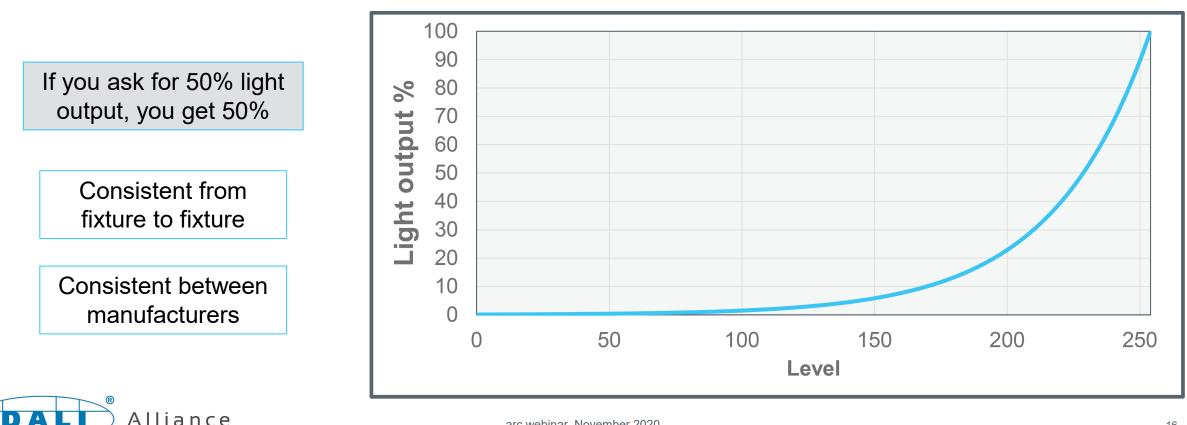
Benefits for lighting



DALI for dimming

Accurate, repeatable, standardized light-output control

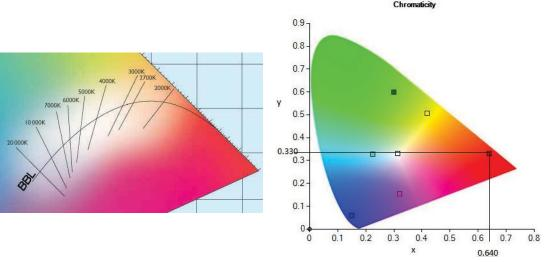
- Certified DALI-2 control gear follow a standardized dimming curve
 - Dimming curve is designed to match human-eye sensitivity and brightness perception
- Testing procedure requires measurement of light output



DALI for colour control

- Enables control of the colour output of two or more lamps from DALI control gear.
- Allows simple control of colour:
 - **RGBWAF** for individual control of each colour channel
 - Tc (tunable white) for colour-temperature control
- Allows precise and repeatable selection of colour:
 - xy coordinate (chromaticity)
- Allows **smooth fading** between colours
- For colour accuracy, xy and Tc colour types allow calibration.







DALI-2 tunable white

- DALI-2 certification program now includes tunable white control
- Allows control of the correlated colour temperature (CCT) along the black-body line, from warm white to cool white.
- Tunable White DALI-2 drivers implement colour type Tc of Part 209
 - Also known as DT8(Tc)
- Scenes allow recall and smooth fading of colour as well as brightness.

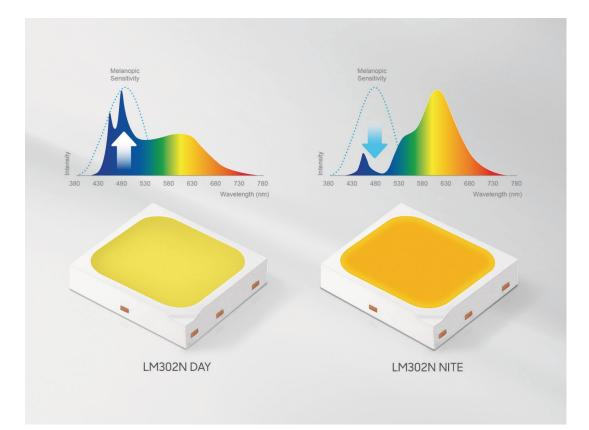



Image shows spectral light output from white LEDs. Cool (daytime) white on the left, warm white on the right. Source: Samsung Electronics (<u>Link</u>)



Forum Groningen, the Netherlands



- Ten-story multifunctional public building
- > 1,000 tunable white LED luminaires
- Tunable white DALI DT8(Tc)
 LED drivers
- Dimming to 0.1%
- Dynamic adjustment of CCT from 2500K to 4000K
- Source: eldoLED (<u>Link</u>)



DALI for emergency lighting

- Self-contained emergency control gear provide light when the mains supply fails, powered by a battery
- Automated self-testing:
 - In many countries, there is a legal requirement for periodic testing of emergency lighting
- DALI allows this to be automated:
 - Function test: quick test of the battery, charging circuit, driver/relay and lamp
 - Duration test: checks operation for the rated duration (for example: 1 h, 3h...)
- Feedback:
 - Test results and information on failures
 - Other information: Battery charge level, lamp operating hours and more
- DALI enables illumination and emergency lighting on the same network







Agenda & Speakers

Part 1:

- Introduction: DALI, DALI-2 and the DALI Alliance
- Key technical features
- Benefits for lighting

Part 2:

- DALI in smart buildings
- Connectivity
- DALI Lighting Awards
- Q&A



Scott Wade, Technical & Certification Manager, DALI Alliance



Paul Drosihn, General Manager, DALI Alliance



DALI in smart buildings



DALI for data

DALI is built to enable smart, data-rich networks

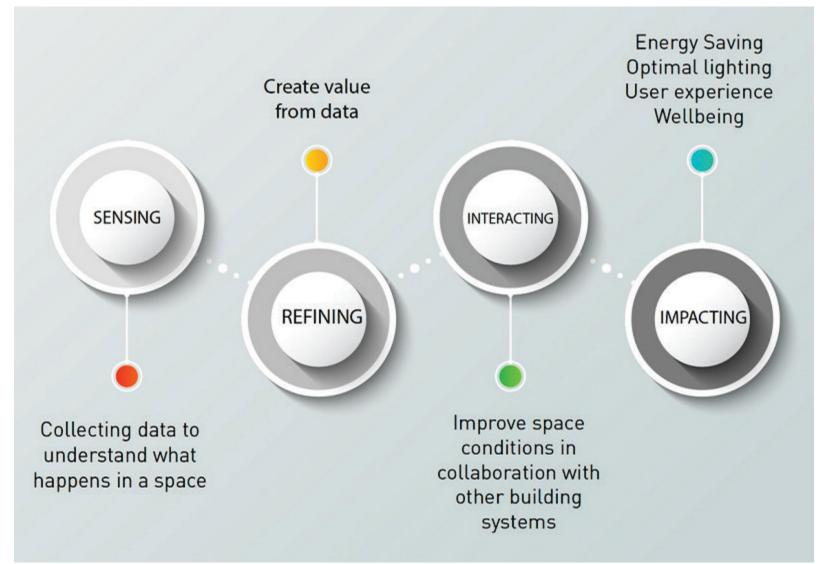
- Feedback & exchange of data is enabled by two-way communication
 - Control gear provide data on output level, lamp failure, emergency test data and more
- DALI-2 sensors and other input devices
 - Information and user inputs
- DiiA specifications for data storage and reporting
 - Data for enhanced asset management, performance monitoring & diagnostics
 - Data for luminaires, control gear & light sources







Elements of lighting intelligence



Source: Helvar



DALI-2 sensors & other input devices

- Sensors provide information for automated control
- User inputs allow occupants to make adjustments
 - Dimming, colour, scene recall etc
- Currently, four types of input device are included in DALI-2:
 - 301: Push-buttons
 - 302: Absolute input devices (switches, sliders, rotary controls)
 - 303: Occupancy sensors (movement or presence type)
 - 304: Light sensors (illuminance level)
- Other sensor types are being developed
 - 305: Colour sensors
 - 306: General-purpose sensors
- Operation can be event driven, or by polling, or by periodic transmission.










DALI-2 data specifications

- Data for enhanced asset management & performance monitoring
- Data storage in DALI memory banks, with standardized format & locations



Energy Data



Diagnostics Data





DiiA Part 251 – Luminaire Data

- Information about the luminaire (e.g. ID code, light output, CCT & CRI, light distribution etc) can be stored in the LED driver
 - Enables asset management

DiiA Part 252 – Energy Reporting

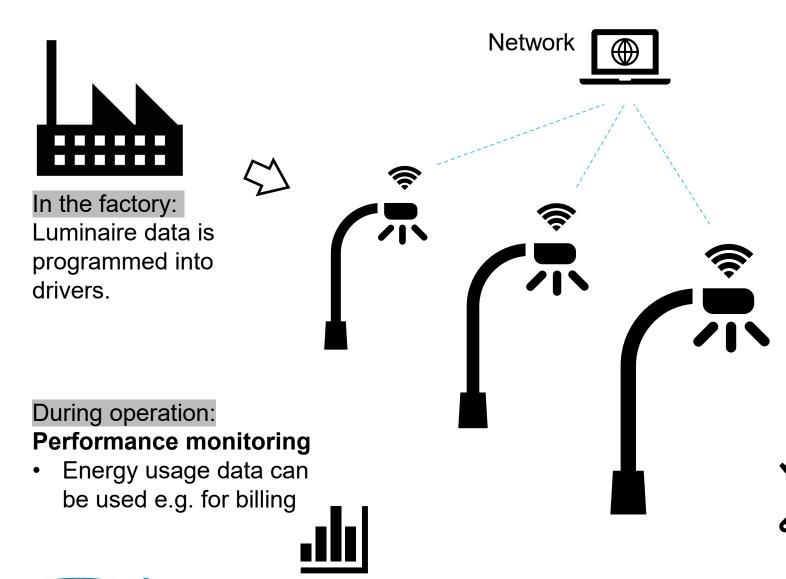
Provides real-time power & energy usage for LED drivers •

DiiA Part 253 – Diagnostics & Maintenance

- Operating data for control gear and lamps, including failure conditions, run-time data
- Enables predictive maintenance



DALI data: An outdoor lighting example



Alliance

In the field:

Automated commissioning

- When installed, luminaire can automatically transfer data to remote network
- Reduces human error, saves installation time and cost
- Operator has a full map of asset information

During operation: **Predictive maintenance**

- Diagnostics data allows network operator to anticipate need for maintenance
- Repair team has knowledge of location and type of fixture

DALI for wellbeing and comfort

Efficient, human-centric lighting

- Daylight harvesting: adjust intensity according to ambient light levels through the day
 - DALI-2 light-level sensors
- Match lighting levels to actual utilization of spaces
 - DALI-2 occupancy sensors
- Colour-temperature control according to time of day and/or individual preference
 - DALI-2 tunable white
- Personal control of lighting via user interfaces
 - DALI-2 input devices such a push-buttons, rotary controls or touch panels
- Building occupants experience improved comfort and wellbeing
 - Higher productivity, better staff retention









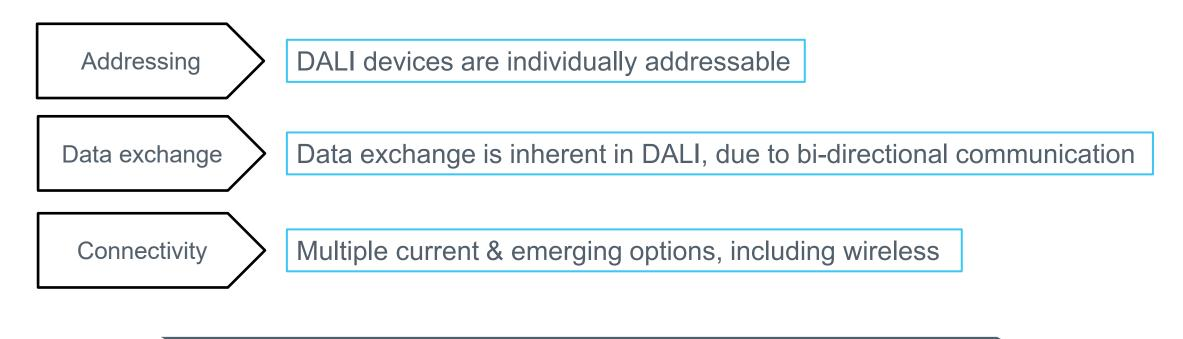




DALI in an IoT world

How does DALI fit with this simple IoT definition?

• IoT: A system of devices with <u>unique identifiers</u> and ability to <u>transfer data</u> over a <u>network</u>



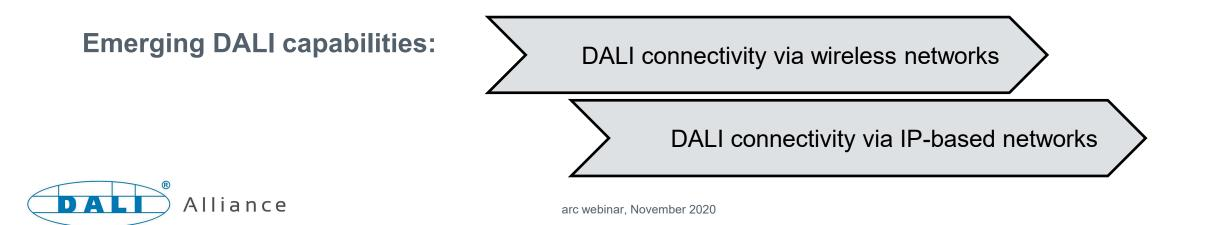
DALI is already positioned to participate in the Internet of Things



DALI in an IoT world – Connectivity

Current DALI capabilities:

- Multiple DALI subnets can be networked together, for building-wide control
- DALI subnets can connect with other networks via non-standardized gateways
 - e.g. Gateways with building-management systems (BMS)
- D4i facilitates addition of wireless nodes (network lighting controllers) to luminaires
 - Standalone luminaires can participate in remote lighting-control networks



DALI in a wireless world

Combining DALI lighting control with wireless networking

- DiiA is working to standardize several different options, with partners. Goals are to:
 - Create or adapt specifications
 - Develop test procedures to enable certification

DALI over	Native DALI commands are transported over a	Ecosystem partnerships:	Bluetooth [®]
Wireless	wireless carrier	ฯหระง	DGROUP

Wireless Gateways

DALI-to-wireless Gateway translates between DALI and a wireless protocol Ecosystem partnerships:



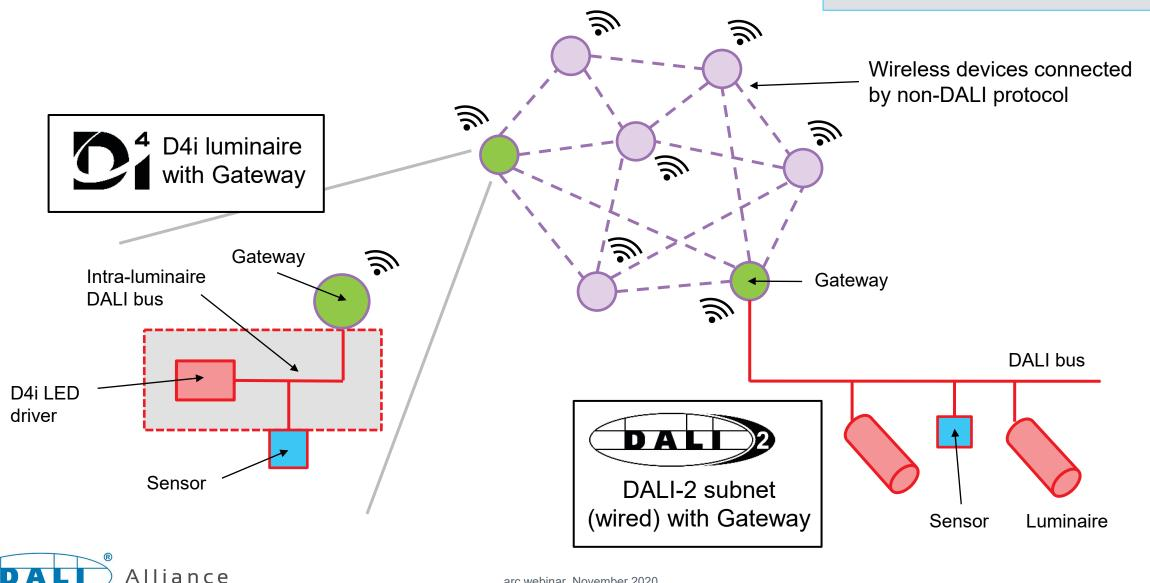
zigbee alliance



Wireless Gateways

Gateways currently in development:

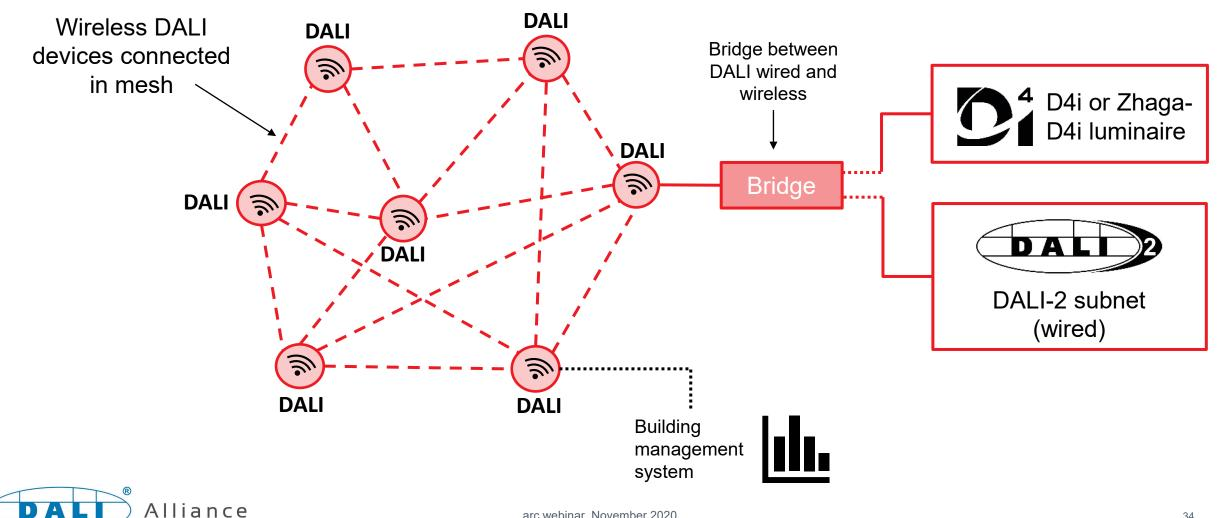
- DALI to Zigbee ٠
- DALI to Bluetooth mesh lighting ٠



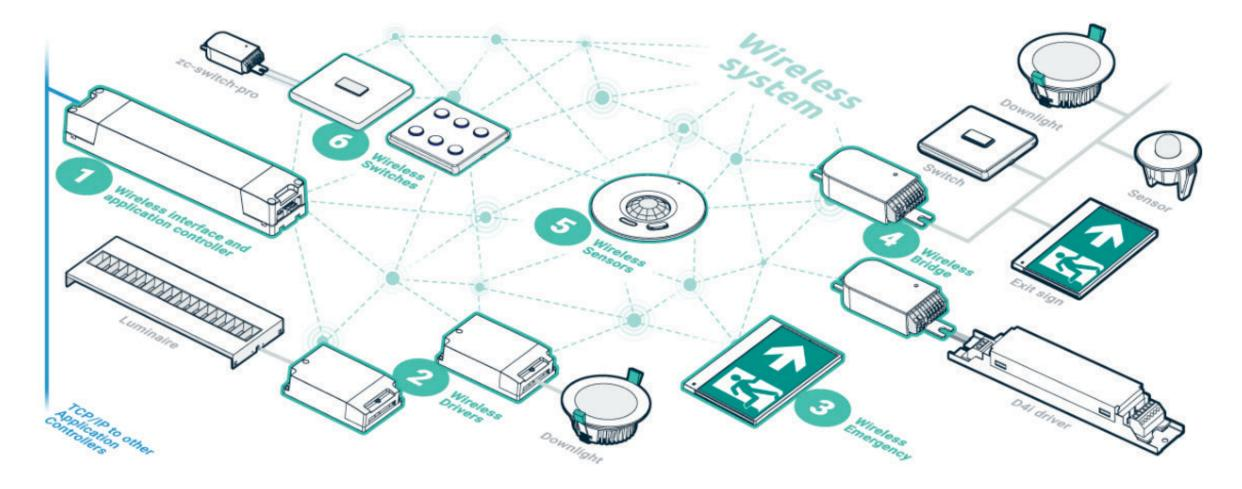
DALI over Wireless

Currently in development:

- DALI over Thread (IP-based) •
- DALI over Bluetooth mesh •



DALI over Wireless



Source: zencontrol (Link)



Conclusions

- DALI-2 makes a significant contribution to intelligent buildings:
 - Energy efficiency
 - Future-proofing
 - Wellbeing and comfort of occupants
 - Predictive maintenance
- DALI-2 and D4i certification increases confidence in cross-vendor interoperability
- Specifications in development will enable:
 - DALI over wireless and IP-based connectivity options
 - Gateways to other wireless ecosystems



DALI Lighting Awards

A showcase for DALI-related projects and installations around the globe.

DALE Lighting Awards	 In association with: arc magazine IALD
	Category
Intelligent buildings / indoor lighting control	Best large project: More than 500 luminaires
Intelligent buildings / indoor lighting control	Best medium project: Between 65 and 500 luminaires
Intelligent buildings / indoor lighting control	Best small project: Up to 64 luminiares
Outdoor lighting control	Best use of DALI in outdoor lighting
Zhaga-D4i	Best use of Zhaga-D4i



DALI Lighting Awards

- No cost to enter
- We welcome projects in all geographical regions.
- No requirement for DALI Alliance membership.
- Projects do not have to use exclusively DALI.
- Materials should explain why DALI was chosen, and the benefits attained.

Submit your entry via our website: www.dali-alliance.org/awards

Deadline: 30th November 2020

Q&A session

Ask questions via the Q&A box

Or contact us directly:

www.dali-alliance.org/contact

Thank you!

